

Contents

Campaign overview	3	Design guidelines	19	Digital resources	34
Introduction	4	Colour palette	20	Social media resources	35
Campaign overview	5	Primary typography	21	Out of home resources	36
The behaviours 1-8	6	Supporting typography	22	Video resources	37
The behaviours 9-15	7	Logo clear space	23	Localisation principles	
How you can support the campaign	8	Logo usage	24	and questions	38
How you can localise the campaign	9	Usage rights	25	Key localisation principles	39
Campaign elements	10	Creative resources	26	Frequently asked questions	40
Behaviour logos	12	Creative resources available	27	Keep in touch	41
Campaign logos	13	Copy resources	28		
The Fund logos	14	Long copy	28		
Partnership logos	15	Short copy	29		
Characters	16	 Behaviour copy 	30		
Headlines	17	Radio scripts	32		
Support convend call to action	10	Drint recourses	22		

Campaign overview



Introduction

The Big Little Moments campaign is part of A Better Start, a ten-year programme funded by The National Lottery Community Fund to help families give their babies and very young children the best possible start in life.

The campaign was launched on 12 February 2019 and run in the five areas of England where A Better Start is based: Blackpool, Bradford, Lambeth, Nottingham and Southend. The campaign includes:

- **Digital and social media advertising**, to encourage caregivers to adopt specific behaviours for more effective caregiving interactions.
- Amplification by A Better Start sites and their partners, using the resources described in this toolkit to further the reach of the campaign through a mix of owned, earned, partner and paid-for channels.
- **Advocate videos**, to support the campaign with an overarching narrative, using A Better Start advocates from each partnership.



Gampaign

The Big Little Moments campaign communicates the Core Story of Early Childhood Development written by the Frameworks Institute and Harvard University. It aims to transform and build public understanding of brain development (both biological and emotional) in babies and very young children.

The project takes the complex science of early childhood brain development and packages it into clear, easy to digest metaphors and themes. In doing so, the project communicates complex science to the public in a way they can understand.

The Big Little Moments campaign communicates these metaphors and behaviours to our audience in a fun and engaging way.



The behaviours 1-8











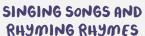






The behaviours 9-15







THEIR QUESTIONS



GIVING HUGS AND HIGH-FIVES



HAVING SKIN-TO-SKIN CONTACT WITH YOUR NEW BABY



SAYING WELL DONE WITH STORIES AND PLAY



MAKING WAITING TIME, **PLAY TIME**

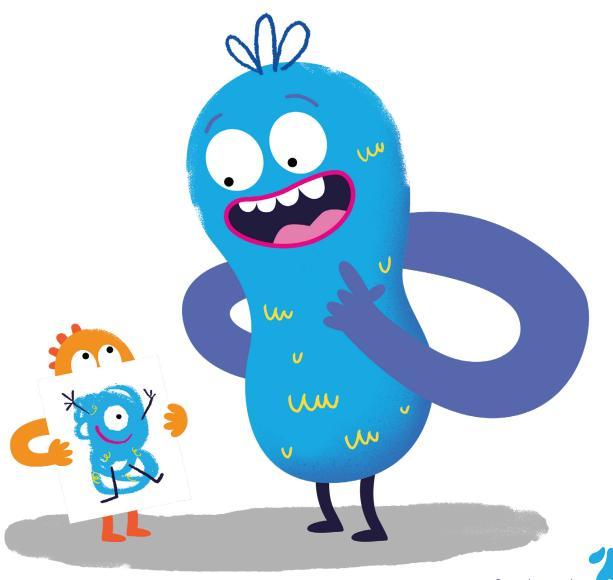


TURNING SCREEN TIME INTOTALKTIME

How you can support the campaign

We've created a range of resources to make it as easy as possible for you to help the campaign reach caregivers in your area. To support the campaign you can:

- Distribute and display the printed materials across your locations and facilities.
- Adapt the copy provided for your newsletters and any PR activity.
- Use our range of out-of-home resources for local media campaign amplification in your local areas.
- Use our range of digital and social resources on your social media and internal communication channels.



How you can localise the campaign

This toolkit includes online and offline materials that you can download and use as they are. It also includes guidelines to help you create any new materials or different formats that are not included in here.

Please review the next chapters on localisation and if you have further questions contact abetterstart@tnlcommunityfund.org.uk



Campaign elements



Campaign elements

This layout provides a visual guide to all of the campaign elements that we will cover over the following pages:

- logo
- characters
- headline
- body copy
- other logos

This is an example of the creative in a poster format.



Logos Behaviour logos

The campaign expresses 15 behaviours and each behaviour has its own behaviour logo. They are numbered and relate to specific behaviours.

The behaviour logo should never appear on its own, but always with its behaviour group. See previous page.

A behaviour group is made up of a behaviour logo, relevant behaviour characters, a behaviour headline and behaviour support copy. These are supplied and cannot be edited.

For digital banner applications and social, use the small format version of the behaviour logo. See examples on page 34 and 35.



Logos Campaign logo

This is their campaign logo and represents the campaign as a whole.

This is only to be used in two instances:

- when a broad or top level expression of the brand is required
- when the focus is not on a specific behaviour

In almost all other cases you will be using the Behaviour logo for your creative.



Logos The Fund

The National Lottery Community Fund logo must appear on all communications and the name should always be written in full, never TNLCF. If an abbreviation is needed it should be 'the Fund'.

Allow a safe space around the Fund logo which is half the height of the crossed fingers around the logo. No text, partner logos, or other page marks should creep into this space.

Don't use the logo at a size any smaller than the minimum size for print or digital. The minimum size ensures that we meet accessibility requirements (RNIB Clear Print standard) across print and digital.







44mm wide x 14mm high

Screen minimum

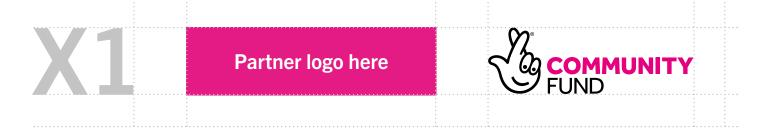


125px wide x 40px high

Logos Partnership

You can also include your own logo on the layouts, but The National Lottery Community Fund logo must appear on all communications.

The rule of thumb is that your partner logo appears to the left of The National Lottery Community Fund logo and its not bigger than 1x height of the Fund logo.



Characters Behaviour sets

Each of the 15 behaviours has a set of unique characters that bring the behaviour to life.

These should not be modified in any way and no additional elements or characters should be added. The characters should appear paired with their specific behaviour group.

In rare circumstances they can appear in generic campaign expressions when paired with the campaign logo e.g. on the cover of a publication or on a sticker.



Copy content Headlines

Each of the 15 behaviours has a headline that describes the behaviour and support the behaviour characters.

Headlines use the typeface Finger Paint in uppercase.

These headlines should never be edited and always use the BLM Purple colour.

Behaviour headlines should only be used as part of the behaviour group.

SHARING A STORY

Copy content Support copy and call to action

Each of the 15 behaviours has additional copy that support the headline and behaviour characters.

Where possible, always use this copy with its relevant behaviour group. This support copy uses the typeface Trade Gothic and the BLM Purple colour.

Young brains need building, just like houses. Sharing stories is really important for helping young brains grow and learn.

These little moments help your child in a big way.

For more moments, visit url.com

Design guidelines



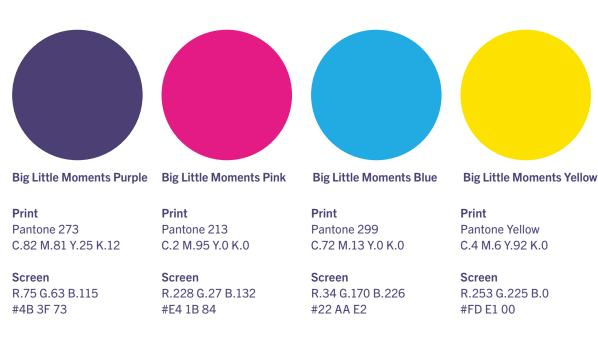
Colour palette


The Big Little Moments campaign uses a small group of bold, vibrant and dynamic colours to bring behaviours to life.

For best practice colour application, follow the examples of existing communications.

When applying colour, ensure maximum contrast so that your communications are accessible to the broadest audience possible.

Search WCAG / RNIB Clear Print for further guidance.





Typography Primary

The Big Little Moments campaign uses two fonts to express messaging within its communications.

To ensure a clear messaging hierarchy, both fonts have a clearly defined usage.

Finger paint is used to express primary messages such as behaviours and headlines only. Uppercase is used for behaviour headlines.

Only use these fonts and only as directed. This ensures clarity and consistency across the campaign.

Font available from Google Fonts.

HELLO. IAM FINGER PAINT

ABCDEFGHIJKLMNoPQRSTUVWXYZ 0123456789

Accessibility

When using the fonts, ensure that your communication materials are accessible to the broadest audience possible. We do not specify a minimum size, but please aim not to go below 11pt.

Typography Supporting

The Big Little Moments campaign uses two fonts to express messaging within its communications.

To ensure a clear messaging hierarchy, both fonts have specific usages.

Trade Gothic is used for supporting messages, body copy, subtitles and highlights within the copy. We use two weights of this font, Bold and Regular.

Only use these fonts and only as directed. This ensures clarity and consistency across the campaign.

If Trade Gothic is unavailable, please use Helvetica.

Hello. I am Trade Gothic Bold ABCDEFGHIJKLMNOPQRSTUVWXYZ abcdefghijklmnopqrstuvwxyz 0123456789

Hello. I am Trade Gothic Reg ABCDEFGHIJKLMNOPQRSTUVWXYZ abcdefghijklmnopqrstuvwxyz 0123456789

Accessibility

When using the fonts, ensure that your communication materials are accessible to the broadest audience possible. We do not specify a minimum size, but please aim not to go below 11pt for body copy.

Logo clear space

To allow the logo room to breathe, use the BIG at the size it appears within the logo to create a clear space around the logo.

This works for both the Campaign logo and Behaviour logos.



Big Little Moments campaign logo



Big Little Moments behaviour logo

Logo usage


We have created broad principles for logo usage.

These principles will allow us to express the hierarchy of the campaign elements with flexibility.


When using our logos, they should be the primary logo within the layout and their scale should reflect this. Overall, our aim is to create a look and feel that has both presence and balance.


These rules work for both the campaign logo and behaviour logo.

Best practice examples can be found within existing campaign materials.





Application on A4/A3






Application on Landscape formats







Application on **Social**

Logo approx

40-50% width

of format

Application on Social

Application on Narrow formats — Portrait and landscape

Usage rights

Some elements of the campaign are an Intellectual Property and their usage needs to adhere to specific usage rights.


Big Little Moments (BLM) Characters:

- can only be used to promote BLM campaign
- can be used in all media (online and offline), across UK and in perpetuity
- cannot be amended, re-drawn or used to promote any other campaigns.

If new character illustrations are required they need to be commissioned with the original illustrator to ensure consistency and avoid usage rights infringement. Please contact **abetterstart@tnlcommunityfund.org.uk** for more information.

'Big Little Moments' music from the animated videos:

- can only be used to promote BLM campaign
- can be used in all media online and offline (e.g. radio ad), across UK and in perpetuity
- cannot be used to promote any other campaigns.



Creative resources



Creative resources available

Copy resources

Campaign copy (long)
Campaign copy (short)
Radio scripts
Behaviours copy

Video resources Advocate videos

Long version (over 2 mins)

Short version (30 secs)

Print resources Behaviours 1-8

A4 posters
A3 posters
A5 booklet
Flash cards
Wallchart
Wallchart stickers
Separate sticker sheet
Full page press ads
(landscape)

Behaviours 9-15

A3 posters

Digital resources


Animated films MPU banners TV screensavers 16:9 TV screensavers 4:3

Social media resources

Facebook and Instagram posts Twitter posts Social media posts for partners

Out of home resources

6 sheets
(use A3 poster artwork)
Bus rears
Bus mega rear
Bus supersides
Taxi seats
Taxi wrap



Copy resources Long copy

Building Brains with the Big Little Moments

The **Big Little Moments** campaign is part of **A Better Start**, a ten-year National Lottery funded programme set up by **The National Lottery Community Fund** to help families give their babies and very young children the best possible start in life.

The theory behind the campaign builds on the Frameworks Institute's Core Story of Early Childhood Development research; a set of important scientific insights into early brain and biological development. The insights have been distilled and translated into themes and metaphors that make the

concepts more accessible to the public. This is the first time the research has been used in this way in the UK.

With the help of a friendly cast of characters, we are showcasing **15 important behaviours** that make a huge difference to a child's development. To see the behaviours and all the work we've been doing, **visit** (your url).

Gopy resources Short copy

Building Brains with the Big Little Moments

The **Big Little Moments** campaign is part of **A Better Start**, a ten-year National Lottery funded programme set up by **The National Lottery Community Fund** to help families give their babies and very young children the best possible start in life.

With the help of a friendly cast of characters, we are showcasing **15 important behaviours** that make a huge difference to a child's development. To see the behaviours and all the work we've been doing, **visit (your url)**.



Gopy resources Behaviour copy 1-8



Sharing a story

Young brains need building, just like houses. Sharing stories is really important for helping young brains grow and learn.

These little moments help your child in a big way.



Using loving words

Just like houses, young brains need building.

When you use kind, loving and calm words in response to what a child is doing, you're helping them learn and grow.

These little moments help your child in a big way.



Making everyday moments fun

When your baby tries to play with you during every day moments, like when you're getting them dressed, be playful back with them. This back and forth, like a game of catch, helps them learn and grow.

These little moments help your child in a big way.



Talking to the bump

Babies' brains are like houses, they need building and they're being built even before they are born. When you touch, sing or talk to the bump, you're laying a strong base that will help them learn and grow.

These little moments help your child in a big way.



Making time to play

Young brains are like houses, they need building. Every time you play with a child, you're helping them build a strong base so they learn and grow.

These little moments help your child in a big way.



Listening and responding

Chatting to your child is really important. When they ask for your attention, it's like they're batting you a ball. When you respond, you're batting that ball back. This back and forth helps them learn and grow.

These little moments help your child in a big way.



Saying what they see

Making playful noises and pointing to things are some of the ways babies talk to you. When they do this, it's like they're throwing you a ball. When you respond you're passing that ball back, like a game of catch.

These little moments help your child learn and grow in a big way.



Saying what they're doing

Young brains need building, just like houses do. When you talk to children about what they're doing, you're laying the base for a strong brain.

These little moments help your child learn and grow in a big way.

Gopy resources Behaviour copy 9-15



Singing songs and rhyming rhymes

Singing with your child helps them learn and grow. Just like a house, a child's brain needs building. When you sing a song together or say a rhyme, you're helping them build a strong and healthy brain.

These little moments help your child learn and grow in a big way.



Answering all their questions

Children love to ask questions. When you respond, even if you don't know the answers, and start a chat that goes back and forth like a game of ping pong, you're helping them learn and grow.

These little moments help your child learn and grow in a big way.



Giving hugs and high-fives

A child's brain is just like a house, it takes time and care to build. When a child reaches out for affection, and you give them a hug or high-five, you're doing more than being kind, you're helping to build their brain.

These little moments help your child learn and grow in a big way.



Having skin-to-skin contact with your new baby

A baby's brain is like a house, it needs building. When you hold your new baby skin to skin, it makes them feel safe and helps them to learn and grow.

These little moments help your child learn and grow in a big way.



Saying "well done" with stories and play

A child's brain is like a house, it needs building. Part of this is children learning right from wrong. When you share play time or stories as a way of saying "well done", you're building their brain, helping them learn and grow.

These little moments help your child in a big way.



Making waiting time, play time

If you're waiting for a bus, to see the doctor, or in a queue, use the time to chat with your child. When you ask them a question, it's like throwing them a ball. When they respond, they're throwing that ball back. This back and forth helps them learn and grow.

These little moments help your child in a big way.



Turning screen time into talk time

Chatting back and forth with a child, like a game of catch, is good for their brains. When they're watching TV or playing on a phone, watch and play with them. When you ask questions about what they're watching or playing, it's like you're throwing them a ball. When they respond, it's like they're throwing that ball back. This back and forth helps them learn and grow.

These little moments help your child learn and grow in a big way.

Copy resources Radio scripts

Here are the scripts for radio ads if you wish to record it locally.

- Campaign-led radio script
- Behaviour-led radio script

 this is just an example of one behaviour. To create the script for other behaviours, please use the copy from animated videos or sub copy from the poster.

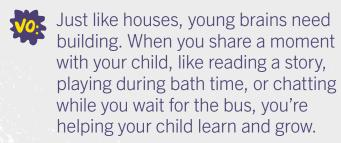
When recording your radio clip you can use the 'Big Little Moments' music from the animated videos for consistency.

Music for download:

WAV

Campaign-led radio script





- These little moments have a huge impact on your child's brain.
- To discover all of the Big Little Moments that you can share with your child, **visit (your url)**.

Behaviour-led radio script

- Big Little Moment number 3 Making everyday moments fun
- When your baby tries to play with you during every day moments, like when you're getting them dressed, be playful back with them.
- This back and forth, like a game of catch, helps them learn and grow.
 - These little moments help your child in a big way. For more moments, visit (your url).



Print resources

These are the printed assets you can display across your sites to promote Big Little Moments.

These assets can be adapted to suit most dimensions and specifications, including 6 sheets and pull-up banners.



Flash cards and wallet



Available print resources for behaviours 1-8:

A4 posters

A3 posters

A5 booklet

A6 Flash cards

A6 Flash card wallet

A2 Wallchart

Wallchart stickers

Separate sticker sheet

Full page press ads (landscape)

Full page press ad (portrait)

Available print resources for behaviours 9-15:

A3 posters

Full page press ads - landscape

Posters

Digital resources

Here are the digital assets you can use on your website, on screens, and online, helping to spread the word.

A range of animated and static assets are available. You can download the animated assets directly from the links to the right of this page.



Animated MPU banners





MAKING EVERYDAY

MOMENTS FUN HELPS CHILDREN LEARN AND GROW

SCOMMUNIT

Animated films



Animated films (MP4):

Blackpool

Subtitles | No subtitles

Bradford

Subtitles | No subtitles

Lambeth

Subtitles | No subtitles

Nottingham

Subtitles | No subtitles

Southend

Subtitles | No subtitles

Animated MPU banners:

Blackpool

GIF

Bradford

GIF

Lambeth

GIF

Nottingham

GIF


Southend

GIF

TV Screensavers (PNG):

16:9 | 4:3





TV Screensavers

Social media resources

One of the easiest ways to spread the word about the campaign is through social media.

Here are images you can use across your social media channels. Please use the hashtag **#BigLittleMoments** in your post copy.

Long copy

Babies and toddlers are growing every day and the little moments you share can help build their brains. Find out how you can make the most of the **#BigLittleMoments** and help your child learn and grow. (200 characters)

Short copy

Babies and toddlers are growing every day and the little moments you share can help them build their brains. Find out how you can make the most of the **#BigLittleMoments**. (171 characters)

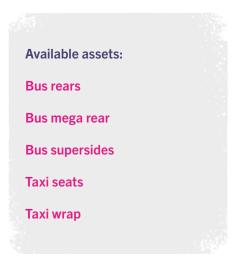
Facebook: Copy | Images | Video: 16x9 / Square
Twitter: Copy | Images | Video: 16x9 / Square
Instagram: Copy | Images | Video: 16x9 / Square



out of home resources

Local media campaigns can use these assets to amplify the campaign through out of home channels.

These assets can be adapted to suit most dimensions and big format specifications, including 6, 48 and 96 sheets.





Bus mega rear



Bus rears



Taxi seats



Taxi wrap

Video resources Advocate videos

Blackpool

Bradford

Here are the videos portraying real parents and caregivers talking about their experience and Big Little Moments with their children.

- Long version advocate videos can be used on your website and other owned digital channels
- Short version advocate videos can be use on social media and any paid media campaign

Advocate videos (MP4): **Short Version: Long Version:** Blackpool Blackpool Subtitles | No subtitles No subtitles **Bradford Bradford Subtitles | No subtitles** No subtitles Lambeth Lambeth Subtitles | No subtitles No subtitles Nottingham **Nottingham** Subtitles | No subtitles No subtitles Southend Southend

No subtitles



Subtitles | No subtitles

Localisation principles and questions

Key localisation principles

- To localise the 'Big Little Moments' campaign and adapt the resources to your needs, always adhere to the design guidelines and campaign principles included in this toolkit.
- When communicating specific behaviours, always keep behaviour group elements together. This includes the relevant behaviour logo, character set and the behaviour headline (for all formats), adding adequate behaviour body copy when required.
- The 'Big Little Moments' characters should only be used to communicate the campaign
 messages and behaviours to parents and caregivers, and should not be used for creation
 of toys that children can play with by themselves, as this would defeat the purpose of the
 campaign that promotes interactions between caregivers and children.
- No new illustrations should be developed and no additional characters should be added to existing behaviour character sets, to keep the clarity of the message and avoid distraction. If new illustrations are required they need to be commissioned with the original illustrator to ensure consistency and avoid usage rights infringement.



Frequently asked questions

How have you determined what resources to create?

By consulting each of the five A Better Start partnerships for input on what materials they believe would be the most useful, we developed a suite of assets that included print, out of home, digital, and copy material.

By developing the list of materials together with the partnerships we've been able to take into account the unique contexts of each area, and the experience of the partnerships in implementing local campaigns.

Where can I use these materials?

Offline campaign materials can be used anywhere throughout the A Better Start partnership areas and across other regions in the UK.

Online assets can be used across any A Better Start channels, local partner channels and non-ABS areas.

Radio ads can be played on local stations only.

How do I get these materials translated?

You are welcome to translate the materials into other languages to suit your audiences.

Please be mindful to ensure any translations are tonally a good match for the English copy and copy is simple and accessible for those with lower literacy levels. Can I use the illustrations for other materials?

It is important that the illustrations are only used within the context of promoting the specific behaviours they have been developed for.

Using the illustrations for other materials is likely to dilute the campaign messaging and reduce the overall effectiveness of the campaign.

If you have any further questions, please contact your local A Better Start communication lead (see page 42)

Keep in touch



Keep in touch

For support or guidance on delivering any activity, and to receive artwork assets, please contact abetterstart@tnlcommunityfund.org.uk

